


ACCESSORIES FOR POWERED PUMPS



Protective roll frame

Model number	For all HEP and HAP models
PPA10RF	All pumps with 10L tank
PPA25RF	All pumps with 25L tank
PPA40RF	All pumps with 40L tank
PPA60RF	All pumps with 60L tank

All pumps can be supplied with roll frame factory fitted.

Just suffix pump model number with 'P'.




Wheel trolley

Model number	For all HEP, HAP and HPP models
PPA40WT	Wheel trolley for all 25 and 40 litre model pumps.
PPA60WT	Wheel trolley for all 60 litre model pumps.

All pumps can be supplied with wheel trolley factory fitted.


Just suffix pump model number with 'WT'.



Low voltage solenoid valve with hand pendant controller

Suffix	Description
S	All HEP2, 3 and 5 series electric pumps can be supplied with low voltage (24V) solenoid valve, either in 3-way or 4-way versions, both featuring a locking feature and remote pendant control as standard

To order pump with solenoid valve, just suffix pump model number with 'S'.



60Hz Electric Motor

Suffix	Description
Н	All HEP2, 3 and 5 series electric pumps can be supplied with an electric motor suitable for 60 Hz.

To order pump with 60Hz motor, just suffix pump model number with 'H'.